MANITOBA MARKETS

Hog Prices



April 16, 2024

Click here for definitions of how data is collected and calculated.

Exchange rates (Friday close)

1 US \$ = C \$1.3766

1 EURO = C \$1.4648

1 Yen = C \$0.00899

Data source: Bank of Canada

Click to view the interactive hog dashboards for current and historical charts.

Manitoba Weighted Average Carcass Prices (including premiums and discounts)

All In Weights C\$/100 kg

Week	Week ending date	2024	2023	Change from Previous Week	Change from Previous Year
 12	2024-03-22	228.13	220.07	1.5%	3.7%
13	2024-03-29	229.01	214.93	0.4%	6.5%
14	2024-04-05	233.43	209.30	1.9%	11.5%
15	2024-04-12	242.76	205.56	4.0%	18.1%
	Four week average	233.33	212.47	-	9.8%

Source: Manitoba major processors.

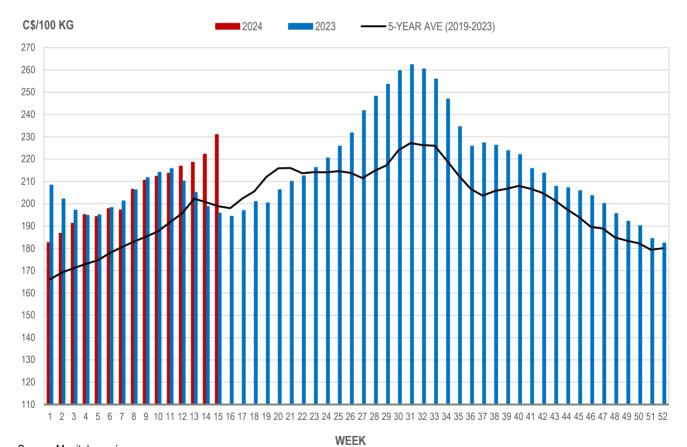


Index 100, C\$/100 kg

Week	Week ending date	2024	2023	Change from Previous Week	Change from Previous Year
12	2024-03-22	216.81	210.16	1.5%	3.2%
13	2024-03-29	218.58	205.08	0.8%	6.6%
14	2024-04-05	222.16	198.78	1.6%	11.8%
15	2024-04-12	231.03	195.80	4.0%	18.0%
	Four week average	222.14	202.46	-	9.7%

Source: Manitoba major processors.

MANITOBA WEIGHTED AVERAGE INDEX 100 HOG PRICES WEEKLY



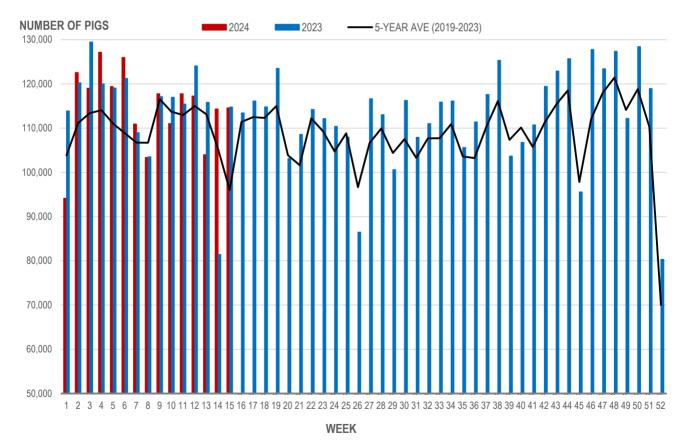
Source: Manitoba major processors

Number of Pigs Processed by Major Processors

Week	Week ending date	2024	2023	Change from Previous Week	Change from Previous Year
12	2024-03-22	117,252	124,046	-0.4%	-5.5%
13	2024-03-29	103,987	115,836	-11.3%	-10.2%
14	2024-04-05	114,335	81,454	10.0%	40.4%
15	2024-04-12	114,544	114,766	0.2%	-0.2%
	Four week average	112,530	109,026	-	3.2%

Source: Manitoba major processors.

NUMBER OF PIGS PROCESSED BY MAJOR PROCESSORS WEEKLY



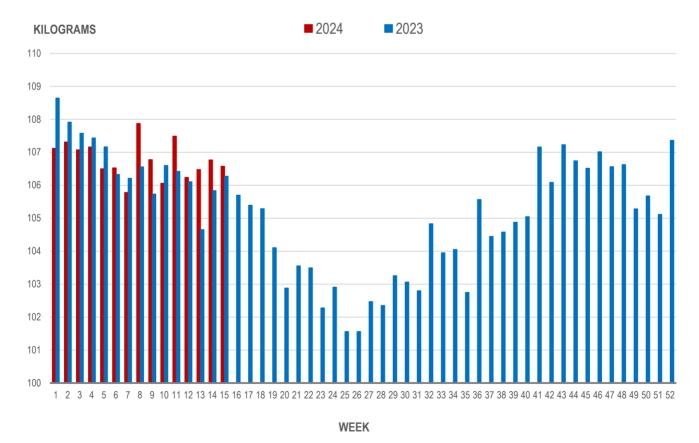
Source: Manitoba major processors

Average Weight of Hogs Processed by Major Processors, Kg

Week	Week ending date	2024	2023	Change from Previous Week	Change from Previous Year
12	2024-03-22	106.24	106.11	-1.2%	0.1%
13	2024-03-29	106.48	104.65	0.2%	1.7%
14	2024-04-05	106.77	105.84	0.3%	0.9%
15	2024-04-12	106.57	106.28	-0.2%	0.3%
	Four week average	106.51	105.72	-	0.8%

Source: Manitoba major processors.

AVERAGE WEIGHT OF HOGS PROCESSED BY MAJOR PROCESSORS WEEKLY



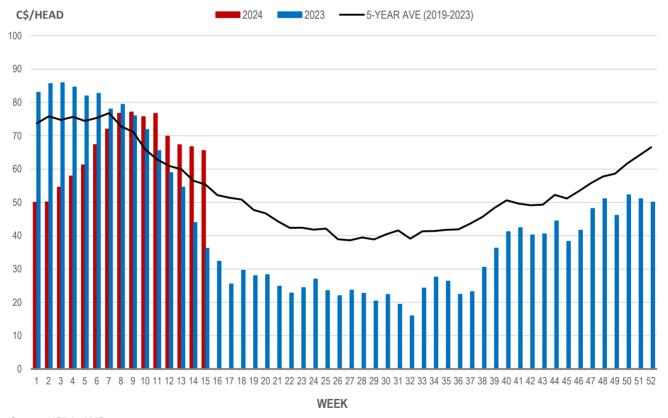
Source: Manitoba major processors

Weaning Pigs (U.S. Total Composite Weighted Average Price per Head)

	Formula and Cash Low, US\$/Head	Formula and Cash High, US\$/Head	Wtd Avg Price, US\$/Head	Wtd Avg Price, C\$/Head
Early Weaned (10-12 lb)	34.00	61.20	47.61	65.54
Feeder Pigs (40 lb)	92.00	110.00	103.01	141.80

Source: USDA, AMS

EARLY WEANED PIGS (U.S. TOTAL COMPOSITE WEIGHTED AVERAGE PRICE PER HEAD) WEEKLY



Source: USDA, AMS

Contact us

- www.manitoba.ca/agriculture/markets-and-statistics/
- Email us at industryintelligence@gov.mb.ca
- Follow us on X @MBGovAg

